

AI + Human-in-the-Loop for Deal Discovery



Designed with precision for

- Private Market Investors VC, PE, IB, Incubators, Angel Networks
- Large Corporates M&A, Innovation and Transformation Teams
- Government Agencies, Industry Bodies, Universities

Tracxn Offering





Source New Age Companies

- Wide Scan across 300+ Sectors, 30+
 Geos
- Thematic Sourcing via 1000+ Trending Themes
- Companies using disrupting technologies via 5+ Waves
- Follow portfolios of 20k+ Investors
- Companies with Ivy League Founder Background
- Top Companies using Tracxn
 Leaderboard
- Similars of 500k+ companies via proprietary Taxonomy
- Discover Global Startup Events to attend and network



Track Relevant Updates

Global Tracking

- Latest Key Global Updates
- Deals by Key Global Investors
- Follow China via Key China Updates
- Quick overview of sectors using 4k+ Sector Reports

Local Tracking

- Latest Updates within your Mandate
- Track Peer Funds
- Activities in Geos of interest via Geo Reports



Extensive Data Coverage

- Coverage of ~1M Companies
- Details of 220K+ Funding Rounds
- Acquisition info for 60K+ Companies
- ~20K Investors and their Profile
- Financials for 300k+ Cos in 12 Geos.
- Round Wise CapTable for 200k+ Companies in 8 Geos
- **Employee Count** of 275k+ Companies
- 11k+ Companies in **Soonicorn club**
- Coverage of 2M+ Business News
- Proprietary Taxonomy of 300+ Sectors
- Marketmap of 300+ Sectors



Due Diligence & Portfolio Management

Due Diligence

- Quick Prospecting using Tracxn's Chrome Extension
- Instant Local & Global Competitors of 500k+ companies
- Due Diligence of targets using Company DD Pack
- Proprietary CRM exclusively for Deal Management

Portfolio Management

- Activities of portfolio companies using Portfolio Tracker
- Data driven most probable Next Round Investors

Pricing



Single User

For 1 user \$500/month

\$5,500 / annum

1,000 Export Credits and 1 Analyst

Queries every month

Team

For 3 users

\$1000/month

\$11,000 / annum

3,000 Export Credits and 3 Analyst

Queries every month

Additional user at \$300/month

Enterprise

For 7 users

\$2000/month

\$22,000 / annum

7,000 Export Credits and 7 Analyst

Queries every month

Additional user at \$250/month

All prices exclusive of TDS, as applicable

Add-ons

API Pack	
\$48,000	
Billed Annually	

Export Credits

\$1,000

For 10,000 Export Credits



Discover Tracxn Offerings



	Source New Age Companies	1	
	Track Most Relevant Updates	4	
66	Due Diligence	7	
	Portfolio Management	9	
	Data Coverage	11	
Q	Enterprise Grade Support	14	



Products Overview

MY TRACXN

Home **Bookmarked Feeds Bookmarked Companies** Saved Searches CRM My Notes

Q sourcing

Sourcing by Wide Scan Sourcing by Team Sourcing by Signals Sourcing by Following Investors Sourcing by Sectors Sourcing by Waves Sourcing by Trending **Themes**

PORTFOLIO **MANAGEMENT**

Portfolio Tracker **Next Round Investors**

GLOBAL TRACKING

Track Key Global Updates Track Deals by Key Global Investors Track Key China Updates Track Key Al Updates

MLOCAL TRACKING

Sector Watch

Track Updates in My Mandate Track Peer Funds Track Peer Companies

S FOUNDERS CORNER

My Company's Sectors My Company's Geos My Company's Current Investors My Company's Prospective Investors My Company's Strategic Buyers

PRODUCT DISCOVERY

Discover HR Solutions

TOP COMPANIES

Soonicorn Club Editor's Pick Leaderboard Trending

A SECTOR RESEARCH

Practice Areas Geographies Waves **Trending Themes** Team Background Industries Investment Industry Generic Lists

Signature Newsletters

MARKETS

Industry Definition Bluebox Top Funded **Business Models**

REPORTS

ΑII

Reports I Follow

Feed Feed Geo **Business Model** Company Geo Annual Geo Monthly Top BMs in PA Top BMs in Geo Top BMs by investor type Unicorn Company DD Pack Mark to Market

O TOOLS

My Analyst **Export Tools** Dashboard Builder **Investment Trends** Mobile & Browser Extensions

EXPLORE DATABASES

Companies **Funding Rounds** Acquisitions **IPOs Employee Count Actively Hiring** Cap Tables **Financials** Revenue Trends Investors News People **Events Deadpooled Companies**

Product Announcements



1 - Source New Age Companies





1.1 Sourcing by Wide Scan



1.2 Sourcing by Trending Themes



1.3 Sourcing by Team



1.4 Sourcing by Signals



1.5 Sourcing by Following Investors



1.6 Sourcing by Visiting Events



1.7 Sourcing by Waves



1.8 Sourcing Clones & Similars

Using Sourcing Boards



Review new companies on Platform



Get Alerts directly in your inbox

Support

Dedicated Account Manager to guide and to help configure these boards



Email



WhatsApp



Chat



Zoom Call



1.1 Sourcing by Wide Scan



Deal sourcing board that lets you discover new companies added to Tracxn platform within your wider Investment mandate. Example of a typical mandate is sourcing Enterprise companies in Southeast Asia region.

Using the Wide Scan Board

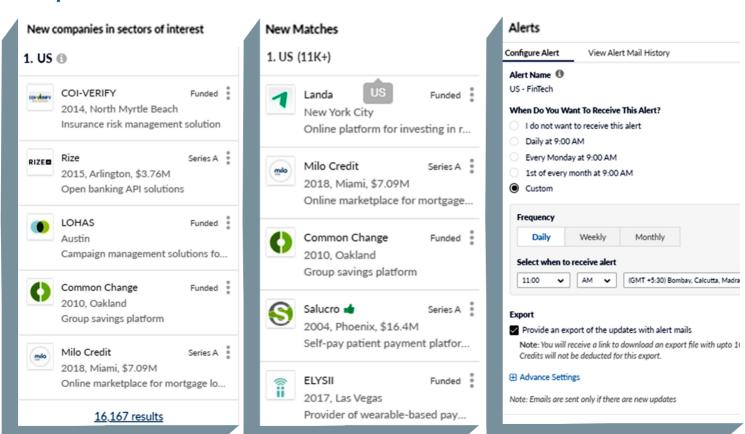
- Scan newly matched 20 30 companies daily within 10 minutes right from your inbox and pick 1-2 interesting companies. Reach out to the selected companies.
- Configure multiple mandates for Investment and M&A or reach out to us to get the boards configured

Configure for

- 300+ Sectors
- 10+ Company Stages 30+ Geos

- **Total Funding**
- Founded Year
- 15+ filters

Sample: Wide Scan Dashboard - US





1.2 Sourcing by Trending Themes



Discover new companies from Hot & Trending sectors and fast emerging technologies that are in demand. These sectors are identified based on entrepreneurial and recent funding activity. Example - Novel Foods, P2P Insurance, Hyperlocal Delivery.

Using the Trending Themes Board

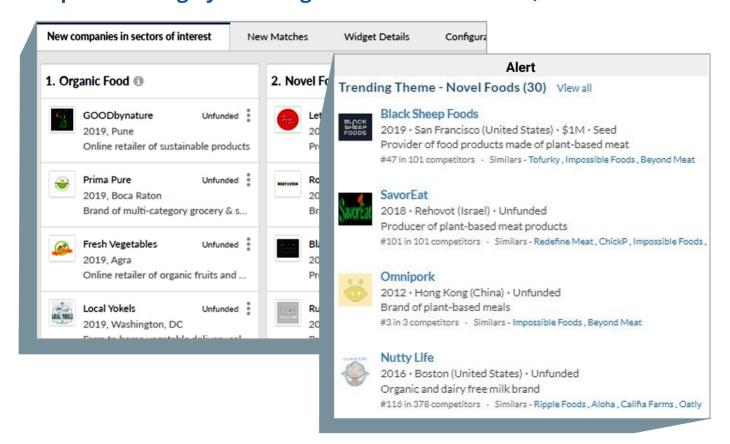
- Scan newly matched 5 10 companies on a weekly basis within 10 minutes right from your inbox and pick interesting companies. Reach out to the selected companies.
- Configure multiple mandates for Investment and M&A or reach out to us to get the boards configured

Configure for

- 1000+ Hot Themes
- 30+ Geos
- 10+ Company Stages

- Total Funding
- 15+ filters

Sample: Sourcing by Trending Themes - Novel Foods, P2P Insurance





1.3 Sourcing by Team



Board to discover top companies founded by entrepreneurs from Ivy league Colleges OR entrepreneurs that have previously worked in top Tech or Consulting companies. Example -Companies of ex-Stanford, Harvard, Google, Microsoft executives.

Using the Team Board

- Scan newly matched 10 20 companies weekly within 10 mins right from your inbox and pick a few interesting ones. Reach out to the selected companies.
- Configure multiple mandates for Investment and M&A or reach out to us to get the boards configured

Configure for

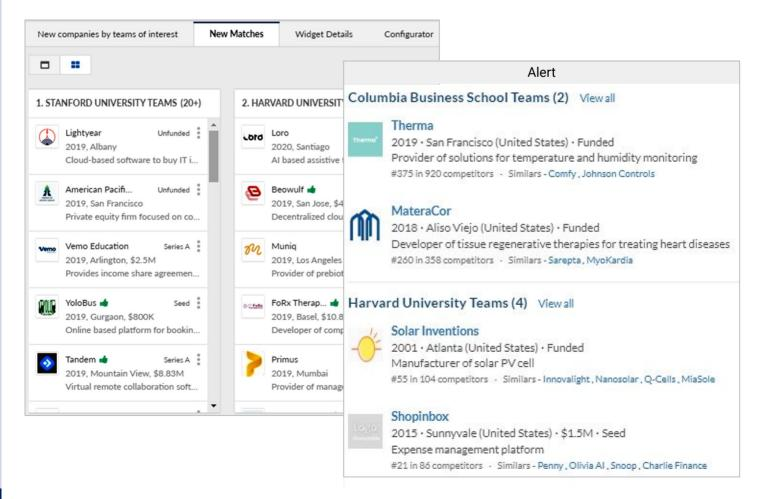
- 30+ Ivy League Colleges 20+ Tech & Consulting Companies
- 300+ Sectors

30+ Geos

Total Funding

Founded Year

Sample: Sourcing by Team - Google, Microsoft, Harvard, Stanford



((())) 1.4 Sourcing by Signals



Identify companies from Tracxn Leaderboard that sorts companies on Tracxn Score - a dynamically computed score using 20+ market signals across 5 categories, as below. Example mandate - top companies in FinTech US

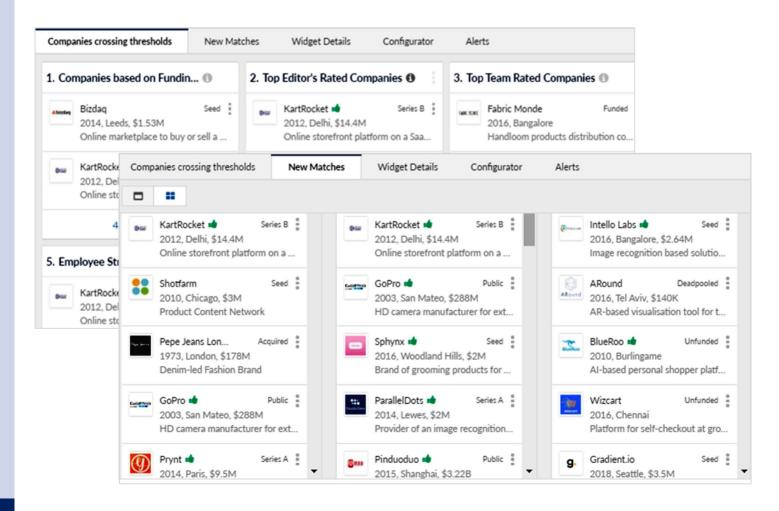
Using the Sourcing by Signals Board

- Scan newly matched 5 10 companies on a weekly basis within 10 minutes right from your inbox and pick interesting companies.
- Configure multiple mandates for Investment and M&A or reach out to us to get the boards configured

Configure for

Market ● Execution ● Growth ● Team ● Size

Sample: Sourcing by Signals - Top Companies in FinTech US





1.5 Sourcing by Following Investors



Board to help discover interesting companies by following portfolio of select list of investors from your peer group or most active investors within your investment mandate. Example - Follow YCombinator, 500 Startups, Sequoia Capital, Benchmark Capital

Using the Following Investors Board

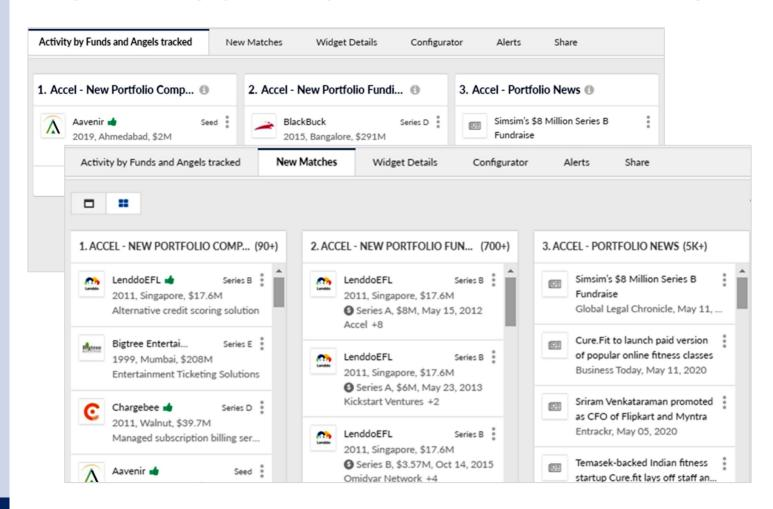
- Scan newly added portfolio companies of select list of investors right from the inbox.
 Discover new markets to further your investment mandate and companies to watch out for
- Configure multiple mandates for Investment and M&A or reach out to us to get the boards configured

Configure for

- 20k+ Investors
- 300+ Sectors
- 10+ Company Stages

- 30+ Geos
- Total Funding
- Founded Year

Sample: Sourcing by Following Investors - YCombinator, 500 Startups





1.6 Sourcing by Visiting Events



Discover all the upcoming startup events globally to attend and network with Founders & discover top companies. Example - visit SaaStr Annual 2020 (San Jose, California), EU-Startups Summit (Barcelona, Spain)

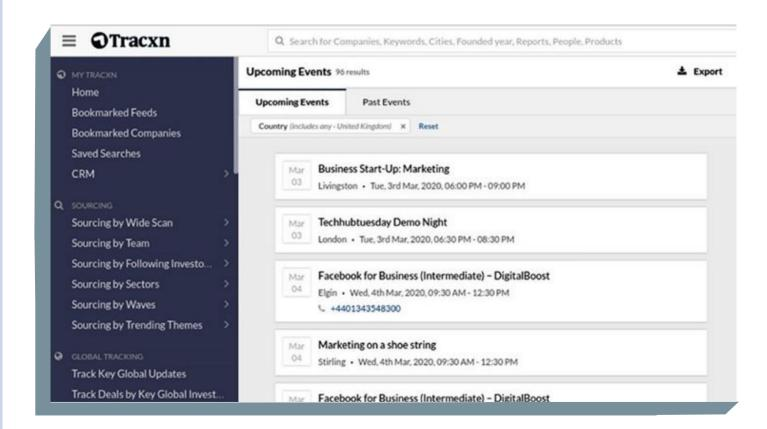
Use the Events Section

- Get alerts on upcoming startup events in the geos of your interest. Identify events that you
 plan to attend, add their event date and other details to your calendar. Network and identify
 interesting sectors and startups in event.
- Configure for multiple countries and cities as required

Configure for

• 30+ Geos

Sample: Events - Startup Events in UK





1.7 Sourcing by Waves



Discover companies in new technologies that are disrupting industries. Waves have been created basis on technology disrupting the specific industry i.e. 'Technology x Industry' matrix. Example technologies: AI, AR, VR, Blockchain, IoT, Robotics

Using the Waves Board

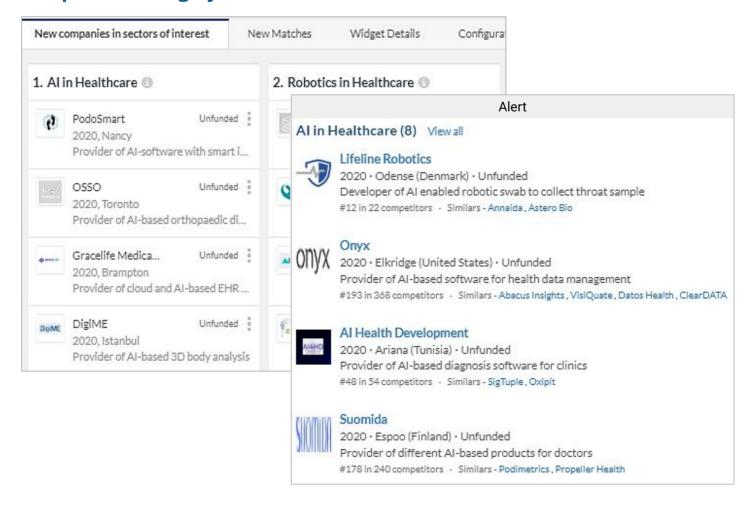
- Scan newly matched 5 10 companies on a weekly basis and pick interesting companies right from your inbox. Reach out to the selected companies.
- Configure multiple mandates for Investment and M&A or reach out to us to get the boards configured

Configure for

- 5+ Waves
- 30+ Geos
- 10+ Company Stages

- Total Funding
- 15 additional filters

Sample: Sourcing by Waves - Al in Healthcare





1.8 Sourcing Clones & Similars



Identify similars of an inbound lead or clones of a successful startup using Tracxn's proprietary Taxonomy that identifies exact competitive landscape for each company - both globally and locally. Examples - Clones of Uber, Airbnb

Using the Sourcing Clones & Similars Board

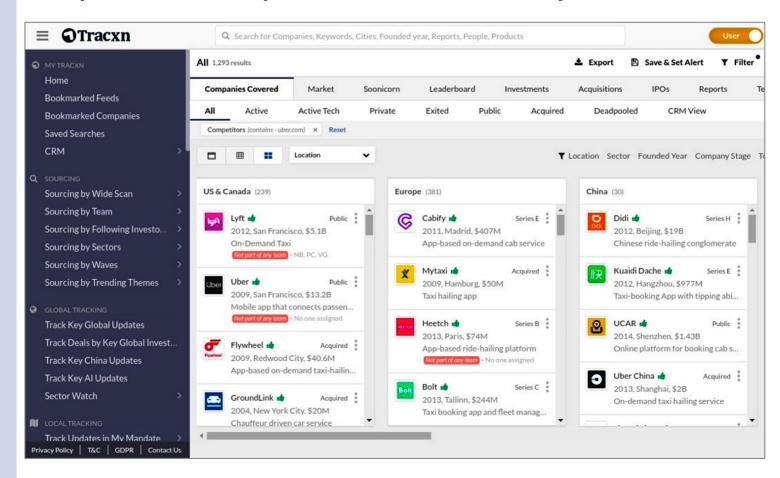
- Scan new matches of the inbound lead within 10 15 mins on a weekly basis right from your inbox and pick 1-2 interesting companies. Reach out to the selected companies.
- Configure multiple mandates for Investment and M&A or reach out to us to get the boards configured

Configure for

- 500k+ Companies
- 300+ Sectors
- 10+ Company Stages

- 30+ Geos
- Total Funding
- Founded Year

Sample: Similars - Companies similar to Uber Globally





2 - Track Most Relevant Updates





2.1 Key Global Updates



2.2 Deals by Key Global Investors



2.3 Key China Updates



2.4 Sector Reports



2.5 Track Updates in My Mandate



2.6 Track Peer Funds



2.7 Track Peer Companies



2.8 Geo Reports



Using Tracking Boards



Get to know latest updates in areas of your interest globally



Get Alerts directly in your inbox

Support

Dedicated Account Manager to guide and to help configure these boards



Email



WhatsApp



Chat



Zoom Call



2.1 Key Global Updates



Pre-configured dashboard to help you track all the latest key activities globally, such as key funding rounds, exits, and news on a daily basis

Using the Key Global Updates

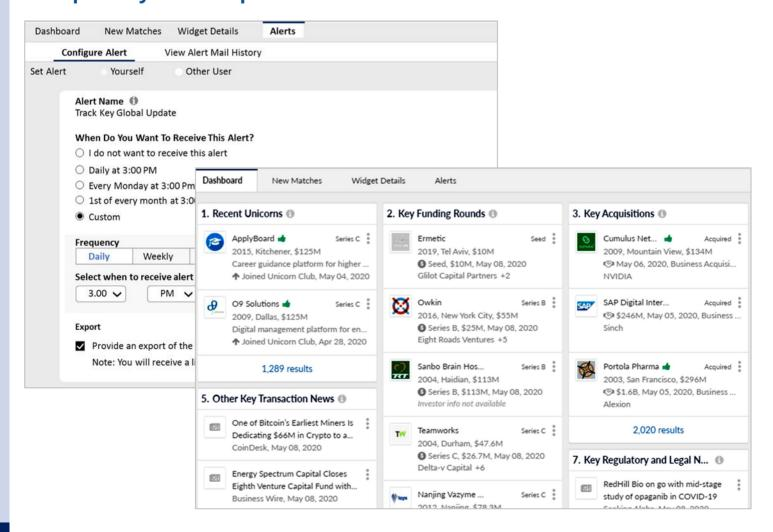
 Keep yourself updated in just 10-15 mins on all the key events happening in major geographies on a daily basis. Review directly from regular alerts received in your inbox.

Activities Tracked

- Recent Unicorns
- Key Funding Rounds
- Key Acquisitions

- Key Company Updates
- Key People Movement
- Key IPOs

Sample: Key Global Updates





2.2 Deals by Key Global Investors



This dashboard helps you track the latest funding activities of Key Investors and the investors you want to follow globally such as Sequoia Capital, DST Global, Accel Partners, SoftBank, Tiger Global, KKR, A16Z etc.

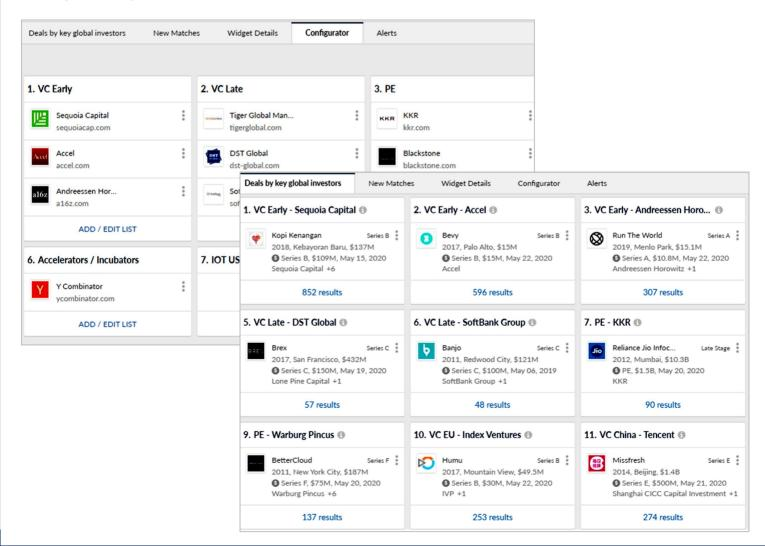
Using the Deals by Key Global Investors

• Get daily alerts on all the latest funding rounds by Key Investors. It requires only 5 mins to review all the key transactions on a daily basis.

Activities Tracked

- Funding Rounds
- Track deals by VC, PE, Accelerators & Incubators. Configure as many investors as needed

Sample: Key Global Investors





2.3 Key China Updates



Pre-configured dashboard to help you track all the latest key activities in China - one of the most dominant countries in the global startup ecosystem

Using the Key China Updates

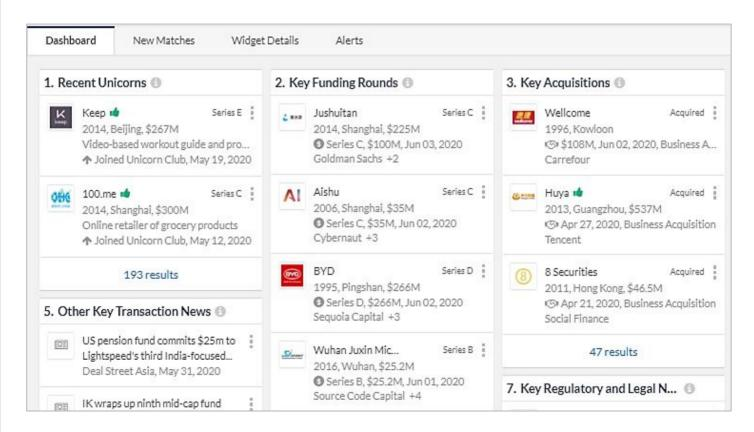
• Get alerts on all the latest investment activities and news in China on a daily basis. It takes only 10 mins of daily review time to go through the alert, directly from your inbox.

Activities Tracked

- Recent Unicorns
- Key Funding Rounds
- Key Acquisitions

- Key Company Updates
- Key People Movement
- Kev IPOs

Sample: Key China Updates







Use Tracxn's sector reports to understand the landscape and the entrepreneurial and investment activities happening within the sectors you invest in, sector you are interested in and track regularly and upcoming interesting sectors

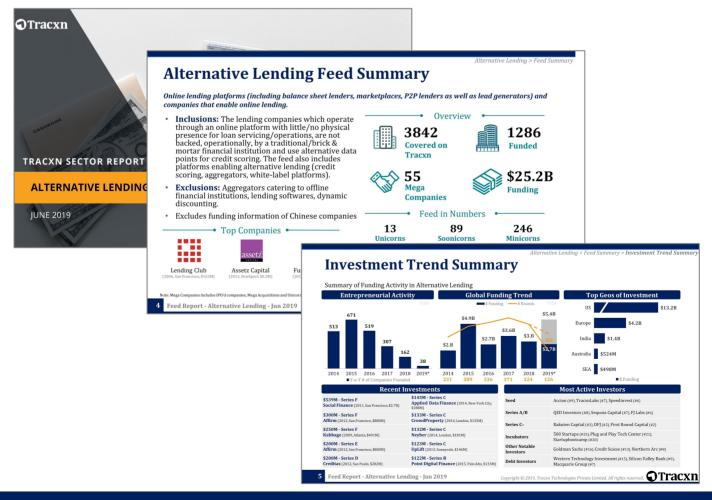
Using the Sector Reports

 Get to know about any new report published in your area of interest via an alert directly in your inbox. It takes 30 - 45 mins to review the report. Go through the summary slides for each section and deep dive wherever required.

Reports Type

- Feed Report [400+]
- Business Model Report [1500+]
- Top Business Models in Practice Area [40+]

Sample: Feed Report - Alternative Lending





2.5 Track Updates in My Mandate



This board helps you stay updated on all the latest activities by companies within your Investment Mandate.

Example Mandates: EdTech - Global, FinTech - SEA, Geo Nordics, Geo LATAM

Using the Track Updates in My Mandate

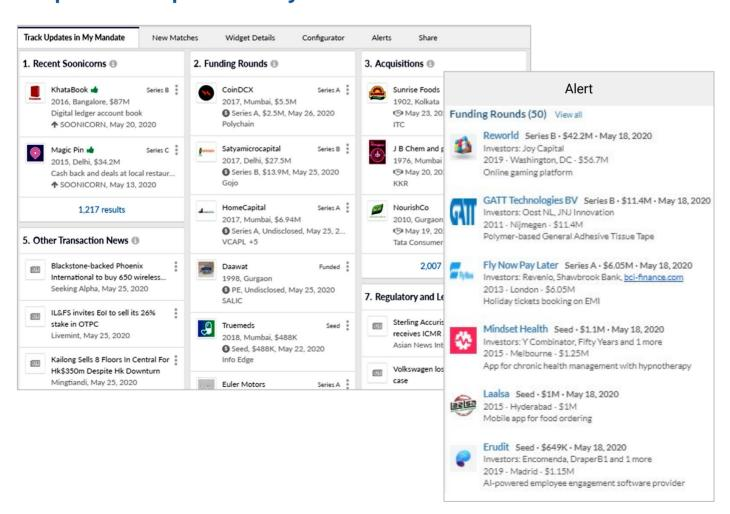
 Get regular alerts on all key events happening in your mandate. Identify interesting investment themes and companies by reviewing the alert from your inbox within 10 mins.

Activities Tracked

- Soonicorns
- Funding Rounds
- Acquisitions

- IPOs
- News

Sample: Track Updates in My Mandate - India Tech





2.6 Track Peer Funds



Customised dashboard to keep yourself updated on the latest activities of funds/angels that competes with you. Multiple filters or combination of filters can be used to find the competing funds such as Geos of Investments, Round of Entry, Sectors of interest etc.

Using the Track Peer Funds

 Identify what peer funds are doing and ensure you are able to identify interesting themes and companies based on their investments. It requires only 10 mins of daily review time, directly from your inbox.

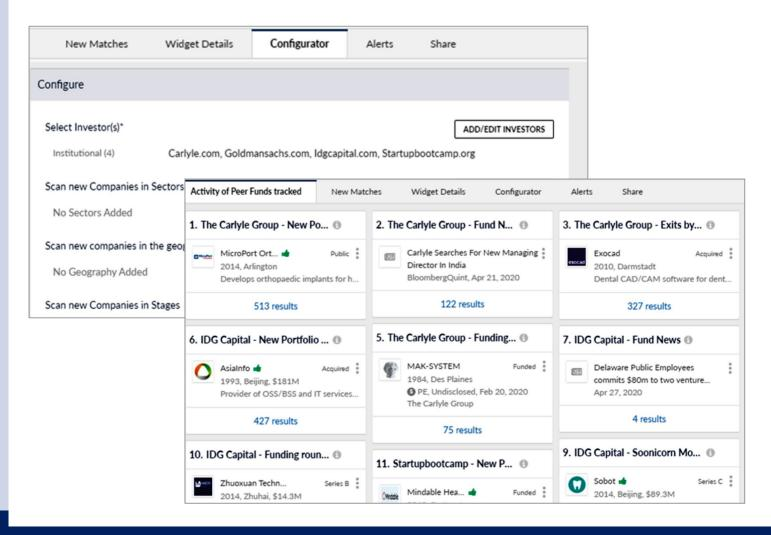
Activities Tracked

- New Portfolio Companies
- Fund News

Exits by Portfolio

- Soonicorn Movements
- New Funding Rounds
- Key Portfolio News

Sample: Track Peer Funds





2.7 Track Peer Companies



Customised dashboard to track latest investments, acquisitions and other innovations of companies directly competing with you or top tech companies like Google, Amazon etc.

Example - Track all the news related to New Product Announcements by Samsung

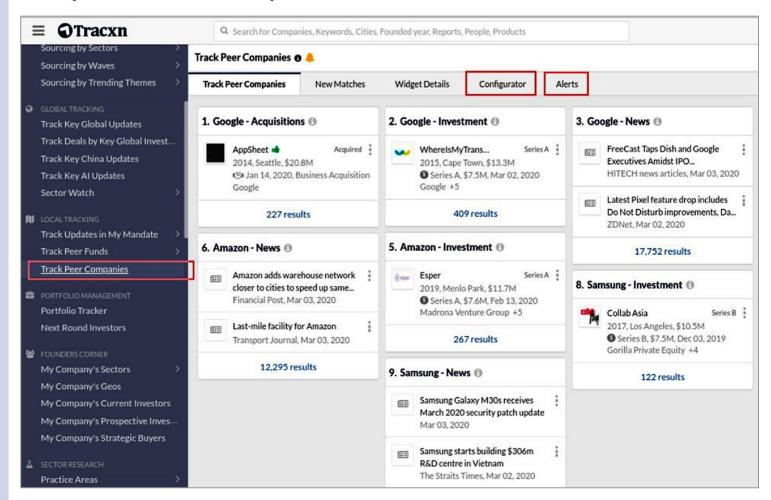
Using the Track Peer Companies

 Identify what peer companies are doing and ensure you are not behind the curve in latest investments and innovations in the sector. It requires only 10 mins of daily review time, directly from your inbox.

Activities Tracked

- Acquisitions
- Investments
- News

Sample: Track Peer Companies





2.8 Geo Reports



Geo Reports provide a detailed snapshot on the entrepreneurial and investment activity happening in that geo.

Using the Geo Reports

 Get to know about any new report published in your area of interest via an alert directly in your inbox. It takes about 15 mins to review the report. Go through the summary slides for each section and deep dive wherever required.

Reports Type

- Geo Annual [8+]
- Feed Geo [150+]
- Geo Monthly [30+]
- Top Business Models in Geo [30+]

Sample: Geo Annual - Canada, Geo Monthly - US Tech





3 - Due Diligence





3.1 Quick Prospecting with Browser Extension



3.2 Competition Analysis



3.3 Company DD Pack



3.4 CRM - Deal Management



Using Due Diligence & CRM



Benchmark the targets with its Competitors



Manage all the ongoing deals that are in Pipeline using CRM

Support

Dedicated Account Manager to help you with Reports & CRM Setup



Email



WhatsApp



Chat



Zoom Call



3.1 Quick Prospecting - Browser Extension



Tracxn's Browser Extension allows you to find relevant data points of an inbound deal in a single click without leaving company's website enabling faster decision making.

Installing Tracxn Browser Extension

- Tracxn browser extension can be installed for Google Chrome & Mozilla Firefox browsers
- Reach out to Support team to help you install and use the extension

Information Available

- Sector
- Country
- Founded Year
- Stage

- Funding
- Founders
- Competitors

Browsers Supported

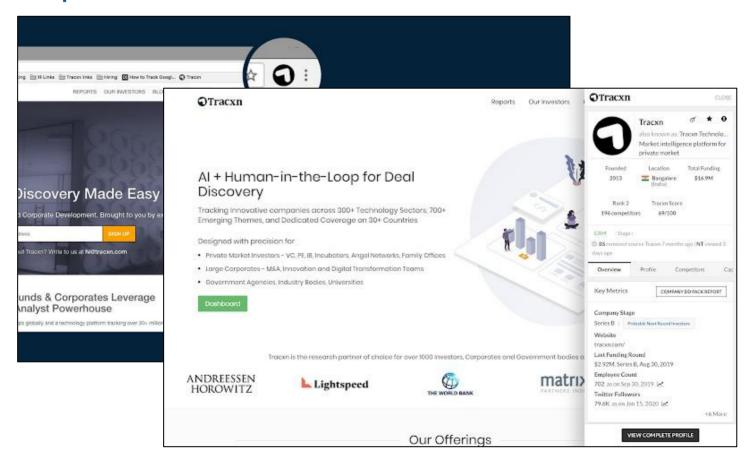


Google Chrome



Reach out to Support team to help you install and use Tracxn's Browser Extension

Sample - Browser Extension





3.2 Competition Analysis



Identify competitors of an inbound lead using Tracxn's proprietary Taxonomy that identifies exact competitive landscape for each company across all the markets of operation - both globally and locally. Examples - Competitors of Airbnb, Transferwise

Using the Competition Analysis

• Identify top local and global competitors of the target company. Compare target with competitors against multiple metrics such as execution, growth and size.

Information Available

- List of Competitors
- List of Global Equivalents

Sample - Competition Analysis Report - TransferWise

		TransferWise - Compe	etitors Analysis		
# Table of (Table of Contents COMPANY OVERVIEW				
Supplied the supplied of the s		<u>TransferWise</u> International money transmitter base	ed on currency swaps		
		Founded: 2010 Location: London Fur Investors: LHV, JPMorgan, NatWest, omg	on Funding: \$397M Stage: Series E est, omglobalinvestors.com, IVP, Sapphire Ventures, Mitsui & Co, World In		
1.5 <u>Co</u>	TransferW	ise - Competitors Analysis	Top Competitors - Grouped By Markets		
2 All Comp 2.1 Gr	REMITTANCE: Interne Banking Channels (88	et-First Platforms > P2P Remittance > 3)	REMITTANCE: Internet-First Platforms > Diversified (14)		
2.2 <u>Gr</u> 2.3 <u>Re</u>	La Plataforma (2018, Mexico City, Funded) Cross-border money transfer platform		Buckzy (2018, Toronto, \$1M, Seed) Cross border money transfer service provider		
2.4 Me 2.5 Co	PayUkraine (2018, London, \$1M, Seed) Cross-border money transfer platform		Wapi Pay (2019, Nairobi, Seed) Payment processing solutions to businesses		
3 Global E	Global66 (2018, Sant Cross-border money		EasyChange (2010, Prague, Funded) Online money transfer platform		
3.1 <u>Gr</u>	Emvazo (2018, Jakarta, Funded) Diversified cross-border money transfer solutions		Centrumforex (2015, Mumbai, Acquired) Foreign exchange services provider		
	MoolahGo (2017, See Online platform for F	ed) 2P currency exchange and cross-border	<u>Tempus</u> (1999, Washington, DC, Acquired) Diversified cross-border fund transfer solutions		
	SendFriend (2017, New York City, \$2M, Seed) Online remittance to Philippines		SingX (2014, Singapore, \$7M, Seed) Cross-border money transfer platform		
	Crosspay (2015, Lon Remittance service p		BeeTech (2016, Sao Paulo City, Funded) Remittance and foreign exchange services		
	Monisnap (2017, Par Online money transfe		Avenues Payments (2012, Mumbai, \$6M, Series A) Diversified cross border money transfer solutions		
-					



3.3 Company DD Pack



Tracxn DD pack will help you evaluate targets in advanced diligence stages and perform competitive benchmarking. Provides snapshot of entrepreneurial, funding and exit activity in the target's sector as well.

Using the Company DD Pack

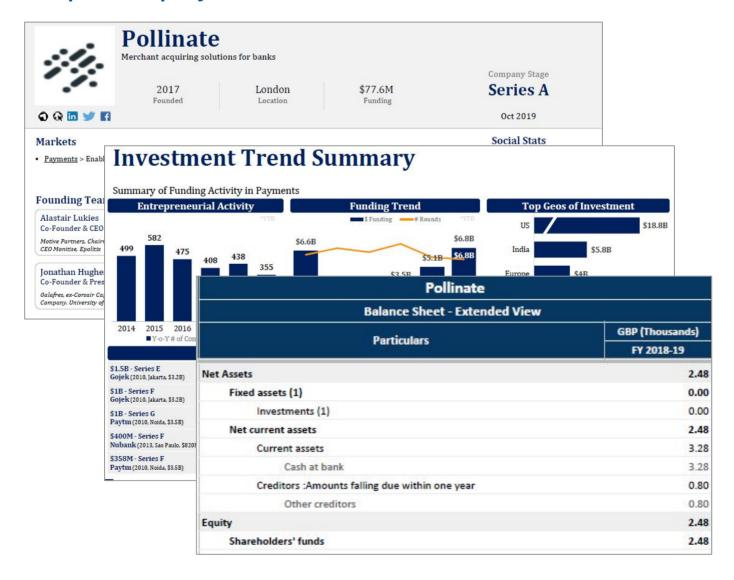
 Request for the DD Pack to get detailed insights on target company and competitive landscape right after Partner's meeting and prior to issuing the term sheet

Contents of DD Pack

- DD Report
- Company Profiles
- Financials Target
- CapTable Target

- Sector Report
- Competition Analysis
- Financials Competitors
- BM Report

Sample - Company DD Pack





3.4 CRM - Deal Management



Tracxn CRM is tailored specifically for deal management for the VC, PE, Corporate Innovation Team, and Corp Dev Teams

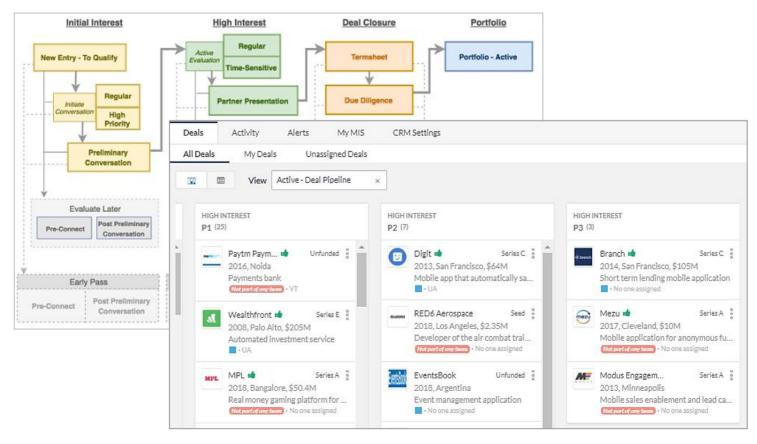
Salient Features

- Single platform to source & manage deal flow
- Pre-configured stages based on most commonly used workflow with an option to customize / add new stages
- Manage deals by investment team
- Manage all the documents including company deck in one place for all companies in your pipeline
- Get regular updates on latest developments about companies in CRM in your Inbox
- Track all the activities & movements in the CRM using the 'MIS on Activities in CRM' alert

How to Migrate

- Upload csv file managed externally on the platform and start using the CRM instantly
- Add Companies directly from the platform

Sample - CRM - Deal Management





4 - Portfolio Management

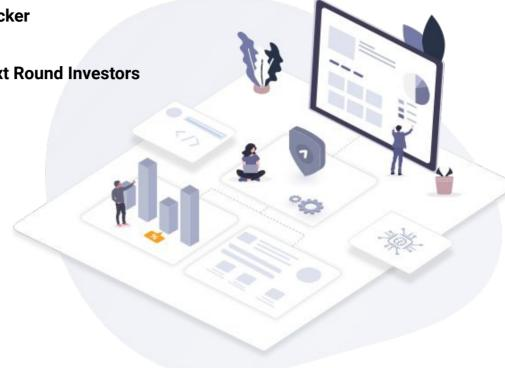




4.1 Portfolio Tracker



4.2 Potential Next Round Investors



Using Portfolio Management



Track all Portfolio Company updates



Identify Potential Next Round Investors for Portfolio Companies

Support

Dedicated Account Manager to help you with Reports & CRM Setup



Email



WhatsApp



Chat



Zoom Call



4.1 Portfolio Tracker



Pre-configured dashboard to keep yourself updated on all the news related to your portfolio companies in your inbox for easier portfolio management

Using the Portfolio Tracker

 Review recent filings, activities, social media metrics and more to identify next actionable for any of your portfolio company just by 10 mins of review of alerts from your inbox

Activities Tracked

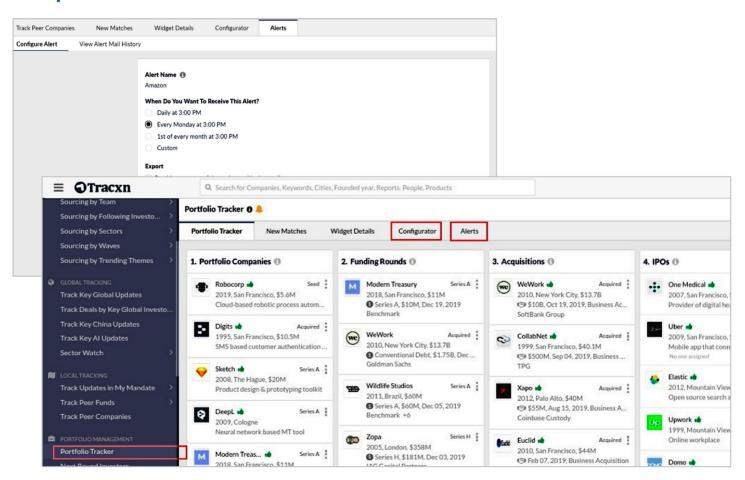
- Funding Rounds
- Acquisitions
- IPO

Soonicorns

- Notable Activities
- Recent Additions
- Recent Filings
- Editor Picks

- Latest Financials
- Social Media Metrics

Sample: Portfolio Tracker





4.2 Potential Next Round Investors



Utilize data driven approach to raise next round of funding for your portfolio companies. Investors are broken into various curated lists and each list is sorted by # investments for easy review.

Using the Potential Next Round Investors

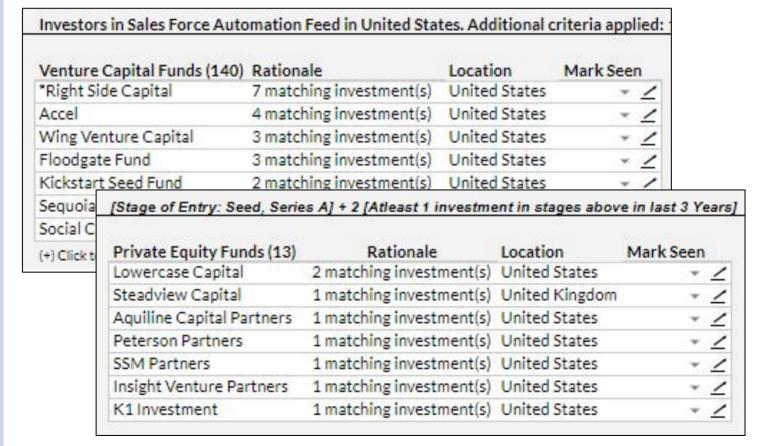
 Request for List of Potential Next Round Investors when looking to raise next round of funding for any of the portfolio company. Identify potential investors and contacts.
 Schedule meeting with these investors.

Curated Lists

- Sector specific Investors in Local Geo
- Global Investors

- Local Investors
- Sector specific Investors

Sample: Potential Next Round Investors





5 - Data Coverage





5.1 **Companies**



Funding Rounds 5.2



5.3 **Acquisitions**



5.4 **Investors**



5.5 **Financial Statements**



5.6 **CapTables**



5.7 **Employee Count**



Soonicorn Club 5.8



5.9 **Business News**



5.10 **Taxonomy**



5.11 Marketmaps

Support

Dedicated Account Manager to guide you with the Data-Points





WhatsApp





Zoom Call



5.1 Companies



Coverage & Geographies Covered

- 1M+ Innovative Companies. 800+ new companies are added daily
- On-Demand curation of companies
- Global

Company Type

Private Funded, Private Unfunded, Public, Acquired, Deadpooled

Information Type

Sector, Country, Founded Year, Founders, Stage, Funding, Competitors, Editor's Pick, Soonicorn Flag

Sample: Company Report

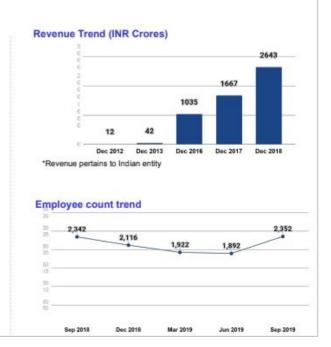


aggregator to receive open Launched hourly car rent TaxiForSure for \$200M in a c











5.2 Funding Rounds



Coverage & Geographies Covered

- 200k+ Funding Rounds. New funding rounds are added daily
- Global

Round Type

• Equity, Debt, Grant, Pre-IPO, Post-IPO

Also Covered

• Lead Investors, Facilitators

Sample: Funding Rounds

Round Name	Funding Amount	Company Name	Institutional Investors	Total Funding
Series B	\$55.9M	MWM	Blisce	\$67M
Series B	\$41M	FiveAl	Sistema	\$77M
Series B	\$18.8M	Le Wagon	Cathay Capital	\$18.8M
Series B	\$14.3M	KnowLeGene	jkjccapital.com	\$31.5M
Series B	\$10.5M	Tricog	University of Tokyo Edge Capital	\$17.5M
Series A	\$7.5M	WhereIsMyTransport	Google	\$13.3M
Series A	\$6.7M	OpsCompass	Elsewhere Partners	\$7.9M
Series A	\$5.0M	Nulab	Shinsei Corporate Investment	\$5.0M
Series A	\$5.0M	Chqbook	Aavishkaar Inc	\$5.4M
Seed	\$2.2M	ELamp	My SeedCap	\$2.2M
Series B	\$1.4M	EventBank	GSR Ventures	\$6.1M



5.3 Acquisitions



Coverage & Geographies Covered

- 60k+ Acquisitions globally. New acquisitions are added daily
- Global

Round Type

• Business Acquisition, Acqui-hire

Also Covered

Facilitators

Sample: Acquisitions

Acquisition Date	Acquired Company Name	Acquirer(s)	Acquisition Price	Location
Mar 03, 2020	PartnerRe	Covea	\$9.0B	Zurich
Mar 02, 2020	Forty Seven	Gilead	\$4.9B	Palo Alto
Mar 04, 2020	Grupo ZAP	olx.com.br	\$646M	Sao Paulo
Mar 04, 2020	GAIN Capital	INTL FCStone	\$236M	Bedminster
Mar 04, 2020	UberEATS	Zomato	\$206M	Denver
Mar 02, 2020	EOS lamging	ATEC Spine	\$121M	Paris
Mar 02, 2020	AHG Refrigerated Logistics	Anchorage Capital Partners	\$65M	Homebush
Mar 02, 2020	HLTV.org	Better Collective	\$38M	Aarhus
Mar 02, 2020	ProShip	Fog Software Group	\$15M	Milwaukee
Feb 29, 2020	Mediasmart	Affle	\$5.6M	Madrid



5.4 Investors



Coverage & Geographies Covered

- 20K+ Investors (12K+ VCs, 7K+ PEs)
- Global

Investor Types Covered

VCs, PEs, Accelerators & Incubators, Angel Networks, IBs, Single Family Offices, LPs,
 Debt Funds, Secondary Funds etc.

Information Type

• Portfolio Companies, Funding Rounds, Team Contact Information

Sample: Investors Fund Portfolio

	Venture Capital Funds (2634)				
Investor Name	Investor HQ	# Cos.	Top Geos of Investment		
Sequoia Capital	United States	57	China, United States		
Accel	United States	30	India, United States		
ZhenFund	China	27	China, United States		
Fontinalis Partners	United States	26	United Kingdom, United States		
BMW i Ventures	United States	26	United Kingdom, United States		
Qualcomm Ventures	United States	25	India, United States		
Trucks Venture Capital	United States	25	Israel, United States		
Alumni Ventures Group	United States	23	Algeria, United States		
Kima Ventures	France	23	France, United States		
SV Angel	United States	23	Mexico, United States		
FJ Labs	United States	22	India, United States		
Andreessen Horowitz	United States	22	United States		



5.5 Financial Statements



Live Geographies [12]

Europe			Nordics	SE Asia	South Asia	Australia & NZ
UK	Germany	Belgium	Denmark	Thailand	India	New Zealand
Czech Republic	Ireland	Poland	Norway	Malaysia		

Coming Soon

Europe			Nordics	SE Asia	South Asia	Australia & NZ
Russia	Bulgaria	Greece	Sweden	Singapore	South Korea	Australia

Coverage

- Instant Annual Financials for 7,500 Companies on platform
- Available On-Demand for 300K+ companies

Sample: Financial Statements

			GBP (I	Million)		
	Particulars	FY 2	018-19	FY 2017-18		
Net Assets		1,	,108.80	378.40		
Non-current as	sets		34.90	24.60		
Property	, plant and equipn	nent	4.50	3.50		
Intang	0.0	Cash Flow Statement - Exte	ended	View	30	
Long t		Particulars		GBP (I	Mi <mark>llion)</mark>	
L	L			FY 2018-19	FY 2017-18	
Ca	sh flow from oper	ating activities				
Defer	Operating profi	t		12.00	9.50	
Current asse	Adjustments for non-cash income and expenses					
	Depreciati	Depreciation and amortisation			3.90	
	Loss on dis	Income Statement - Summary View				
	Net gain o	Particulars		GBP (Million)		
	Net impac			FY 2018-19	FY 2017	-18
	Share opti	Revenue		179.10)	117.30
	Changes in ope	Cost of Sales		(69.70)	(39.80)
		Gross Profit/(Loss)		109.40	0	77.50
		Administrative and Other exp	enses*	(99.30)	(69.70)
		Profit/(Loss) before tax		10.10	0	7.80
		Taxation		0.20)	(1.60)
		Profit/(Loss) for the year		10.30	0	6.20





5.6 CapTables



Live Geographies [8]

Europe		Nordics	SE Asia	South Asia	Australia & NZ
UK	Germany	Denmark	Malaysia	India	New Zealand
Ireland	Czech Republic				

Coming Soon

Europe	SE Asia	Australia & NZ
Israel	Singapore	Australia

Information Type

• All rounds including Equity Rounds, Debt Rounds, Secondary Transactions, and ESOPs

Coverage

- Instant updated CapTable for about 4,000 Companies on platform
- Available On-Demand for about 250K companies

Sample: CapTable

Round Details:						
Name	Туре	Number of Shares	Investment in Round			
IA Ventures	Fund	2,731	725.1K]		
Index Ventures	Fund	527	139.9K	1		
Local Globe	Fund	527	139.9K	1		
Max Levchin	Angel	Captable as o	on : 31-Mar-2019			
Kima Ventures	Fund	Name		Holding %	Number of	Net Worth
Rythm Ventures	Enterprise	Familia	Founder		Shares	202.014
Meck Investments	Fund		Founder Kristo Kaarmann		7,154,715 7,154,715	302.9M 302.9M
America Grau	Angel	Taavet Hinrikus		20.4%	0	302.3101
Aptekar Denise	Angel	Angel			876,868	37.1M
David YU	Angel	Max Levchin		2.5% 1.0%	367,000	15.5M
OU Seikatsu	Enterprise	Shamir Karka	it*	0.3%	106,844	4.5M
Seedcamp	Fund	Aptekar Deni	se	0.3%	100,927	4.3M
Total		Toby Coppel		0.2%	84,547	3.6M
Total		Ott Kaukver		0.2%	56,000	2.4M
		Phillip Mcgris	skin	0.1%	51,153	2.2M
		Philana YU*		0.1%	41,023	1.7M
		Sitikad AB*		0.1%	20,500	868.0K
		Christian Wo	olfenden*	0.04%	13,322	564.1K
		ThomasGloce	er	0.02%	8,552	362.1K
		Vikram Pand	it	0.02%	8,552	362.1K
		Mei Friedma	n*	0.02%	5,904	250.0K
		Matyas Buczl	ko*	0.01%	5,062	214.3K





5.7 Employee Count



Live Geographies [8]

North America	Europe			Nordics	SE Asia	South Asia
United States	UK	Germany	Belgium	Denmark	Malaysia	India
	Ireland	Czech Republic		Norway		

Coming Soon

Europe		Nordics	South Asia	
Bulgaria	Greece	Sweden	South Korea	

Coverage

- Instant Employee Counts available for 8000+ Companies on platform
- Available On-Demand for ~275K companies

Sample: Employee Count for List of Companies

Company Name	Q1 '18	Q2 '18	Q3 '18	Q4 '18	Latest Employee Count	Latest 12 month growth (absolute)
Autonomic	23	45	66	88	88	86
Workex	15	11	10	20	411	391
Zolo	117	145	123	138	1,834	1,696
lke	7	13	19	25	25	23
Fitso	13	105	124	113	157	144
GoMechanic	19	19	26	38	284	258
Ninjacart	422	563	599	806	5,693	5,094
Invixium	1	1	2	4	19	17
MyGate	41	50	74	130	616	542
ForeUP Golf	14	23	32	41	41	36
ConnectPlus	1	1	1	4	8	7
Agrevolution	16	14	14	16	112	98
TAE Life Sciences	5	9	12	16	16	14
MyCareLine	4	4	5	5	39	34



5.8 Soonicorn Club



Soonicorn Club includes startups that have made big and are potential candidates to succeed, as identified by Tracxn's analyst team


Coverage & Geographies Covered

• 11k+ Global Companies. New Companies are updated on a daily basis

Soonicorn Type

 Decacorn 	Companies valued > \$10B. 20+ Companies are marked as Decacorn
Unicorn	Companies valued > \$1B, but not Decacorns. 500+ Companies are marked
	as Unicorn
 Soonicorn 	Interesting companies likely to be Unicorn in short to medium term. 3k+
	Companies marked.
Minicorn	Interesting companies likely to be Unicorn in medium to long term. 9k+
	Companies marked.

Sample: Soonicorn Club





5.9 Business News



Coverage & Geographies Covered

- ~ 2M News items. News added daily
- Global

News Type

- Transactions [300k+]
- Regulatory Approvals [12k+]
 Legal [45k+]
- Sector Commentary [80k+]
 Earnings [120k+]
- Company Updates [900k+]
 People Movement [180k+]
- Partnerships [130k+]
- Recognition [55k+]

Sample: List of News

SNo.	Headline	News Type	Source	
1	Datalogic relaunches Gryphon GD4500 with ergonomic upgrade and performance boost	Company Announcement	insideretail,asia	
2	ClearTax buys GST filing unit of Karvy	M&A	indiatimes.com	
3	Logistics startup Moovaz bags Series A funding from SCAngels, SGInnovate	Funding	businesstimes.com.sg	
4	Logistics startup Moovaz bags Series A funding from SCAngels, SGInnovate	Key People Movement	indiatimes.com	
5	Logistics startup Moovaz bags Series A funding from SCAngels, SGInnovate	New Product Announcement	thehindubusinessline.com	
6	Logistics startup Moovaz bags Series A funding from SCAngels, SGInnovate	Key People Movement	indiatimes.com	
7	Logistics startup Moovaz bags Series A funding from SCAngels, SGInnovate	New Product Announcement	financialexpress.com	
8	Logistics startup Moovaz bags Series A funding from SCAngels, SGInnovate	Business Partnership	phoneworld.com.pk	



5.10 Taxonomy



Tracxn has defined 'Taxonomy' of each sector to help you understand the sector landscape and various business models within the sector easily. For each sector, we identify all the business models of the companies in that sector and how these business models interact with each other to come up with the detailed Taxonomy.

Coverage

- Most extensive classification for the 500k+ companies across 11k+ nodes that runs into various levels and sublevels right up to a company's primary business model
- On-Demand curation of sectors of interest or sectors that are part of your investment mandate

Refresh Cycle

Top level view of a sector's taxonomy

 All nodes are refreshed monthly and changes are made based on new business models, innovations discovered and various market trends analysed during the month

Use-case

- Build in-depth understanding of the various business models within a sector
- Identify competitors and exact similars of the target company or any inbound lead

Sample: Blockchain Taxonomy Take a quick look at the key data points #Funded \$Invested in last 24 #Cos. Taxonomy (105) Expand all [+] Description Tracked Cos. Months (Δ change) Companies which offe > Infrastructure 903 44 \$ 150M (*-31%) Finance Companies providing 6320 699 5 2B (* -16%) > Social Platforms & Communication Decentralized social i 243 46 \$ 26.9M (* -80%) > Media & Entertainment Companies providing 282 65 \$ 33.3M (*-88%) Value Exchange Companies offering d 212 62 \$ 153M (* -59%) Companies providing Multi-Industry Applications 430 120 S 157M (* -66%)

41



5.11 Marketmaps



Marketmap showcases how various business models in a particular sector interact with each other on the basis of value chain or how the industry has evolved over the years.

Use-case

 Marketmap helps you get started with any new sector of interest and build an understanding almost instantly.

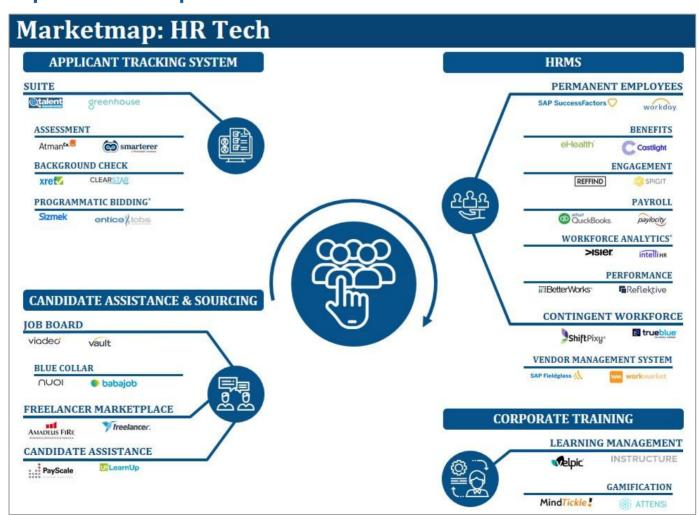
Coverage

• 300+ Sectors. New Sectors being launched on periodic basis

Refresh Cycle

• Quarterly. These can be updated as and when required on an on-demand basis.

Sample: Marketmap





Enterprise-Grade Support






6.1 Analyst on Chat



6.2 WhatsApp Support



6.3 Support on Email





6.1 Analyst on Chat



Get queries resolved instantly via 'Analyst on Chat' on Tracxn platform

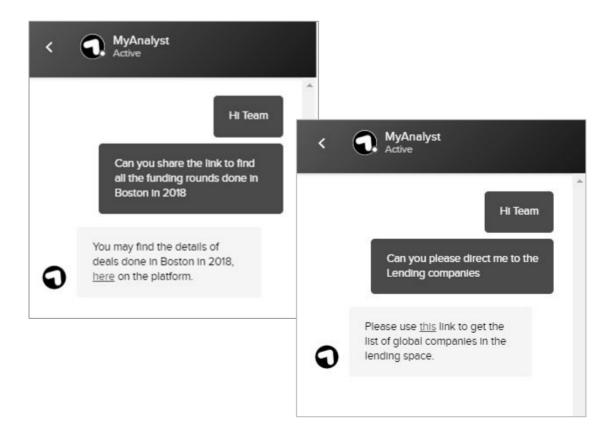
Resolution Time

• 15 mins. If data is not readily available, we curate the information on priority

Sample Queries

- Can you please help me with the report on AI in Robotics
- Can you please direct me to the Lending companies
- Can you provide different business models in Insurance space
- Can you share all the funding rounds done in Boston in 2018
- Can you share a report on Edge Computing and any related Marketmap

Sample: Analyst on Chat





6.2 WhatsApp Support



Get resolution of all your queries on the go via Whatsapp Support

Resolution Time

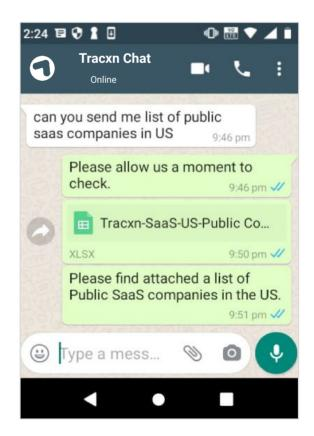
15 mins. If data is not readily available, we curate the information on priority

Sample Queries

- Can you share the founder's contact details of Square
- Can you share revenue and founder contacts for Unilodgers
- Can you provide the latest financial statements of Transferwise
- Share a report on B2B medical supply chain startups in India
- I am looking for a list of Indian cross border eCommerce startups

Sample: WhatsApp Support







6.3 Support on Email



Get answers to all your queries by our Analyst Team over an email

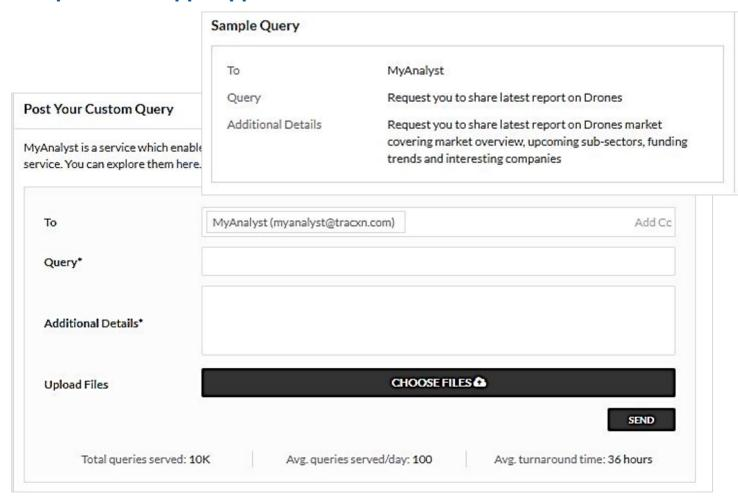
Resolution Time

 Average TAT of 1 day. If data is not readily available, we curate the information on priority

Sample Queries

- I am meeting A16Z next week. Can you send its portfolio
- Can you help with potential Series B Investors for Spruce
- Can I get investment trends for Smart Grid in UK for last 5 years
- Send me analysis on startup landscape in SEA
- I need details of all exits made by Accel in last 10 years

Sample: WhatsApp Support





Tracxn Technologies #31/9, Krimson Square, Aayee Matha Temple Road, Sector 6, HSR Layout, Bengaluru - 560102, Karnataka, India.

Disclaimer

Any and all information either accessed from the website www.tracxn.com or having otherwise originated from Tracxn Technologies Private Limited including but not limited to the information contained herein ("Data") is the sole property of Tracxn Technologies Private Limited (hereinafter "Tracxn"). You shall not recirculate, distribute, transmit, publish, or sell the Data or any portion thereof in any form or by any means, either for commercial or non-commercial use, or permit any third party to use or distribute the Data or any portion thereof; to any other party, except with the prior written consent of Tracxn. You may however incorporate insubstantial portions, extracts, abstracts or summaries from the Data into analysis, presentations or tools for your customers or for your internal use, so long as Tracxn is clearly and visibly identified as the source of information.

For further information please refer to our Terms of Use at www.tracxn.com